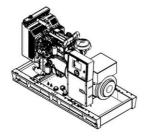


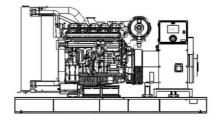





For illustration only

Output Power					
Standby Power (ESP)	kVA		16		
	kW	kW		13	
Drimo Dower (DDD)	kVA	kVA		15	
Prime Power (PRP)	kW	kW		12	
Size	W x L x H (mm)	Weight (kg)	Fuel Tank (lt)	Noise dB(A) @ 1m	
Canopied	700 x 1750 x 1200	569	75	TBA	
Open Skid	710 x 1250 x 1000	404	75	TBA	







38900 מיקוד / 30301 ת.ד. 10301 / פארק עסקים קיסריה / ת.ד.

Continuous Power

The maximum power which a generating set is capable of delivering continuously whilst supplying a constant electrical load.
Average load can be 100%. The generator must not be overloaded.

Standby Power

The max power available during a variable electrical power sequence, under the stated operating conditions, for which a generating set is capable of delivering in the event of a utility power outage or under test conditions for up to 200 hrs. of operation per year under

Prime Power

average of 70% load.
Overloading isn't permissible.
The maximum power which a generating set is capable of delivering continuously whilst supplying a variable electrical load. Average load should be 70%. The generator can be overloaded 10% for 1 hour per 12 hrs.

Engine			
Manufacturer		PERKINS	
Model		403A-15G	
Cylinder Configuration		INLINE	
No of Cylinders		3	
Displacement	lt	1.496	
Bore	mm	84	
Stroke	mm	90	
Compression Ratio		22,5:1	
Aspiration		NATURAL INTAKE	
Governor Type		MECHANIC	
Cooling System		WATER	
Coolant Capacity	lt	6	
Lubrication Oil Capacity	lt	4,9	
Electrical System	VDC	12	
Speed / Frequency 60 Hz	Hz	1800 rpm / 60 Hz	
Engine Gross Power (Standby 60 Hz)	kW	16,2	
Fuel Consumption %110 ESP 60 Hz	lt/h	4,8	
Fuel Consumption %100 PRP 60 Hz	lt/h	4,3	
Fuel Consumption %75 PRP 60 Hz	lt/h	3,3	
Fuel Consumption %50 PRP 60 Hz	lt/h	2,4	
Exhaust Outlet Temperature 60 Hz	°C	505	
Exhaust Gas Flow 60 Hz	m3/min	3,36	
Combustion Air Flow 60 Hz	m3/min	1,23	
Cooling Air Flow 60 Hz	m3/min	34,8	

Alternator				
Manufacturer		STAMFORD		
Model		PI044G		
No of Phases		3		
Power Factor		0,8		
No of Bearings		SINGLE		
No of Poles		_		
No of Leads		4		
Voltage Regulation (Steady State)		12 ± %1 [In Steady State, Speed		
Insulation Class		<u>%4]</u> H		
Degree of Protection		IP 23		
Excitation System		AVR (Automatic Voltage Regulator), Brushless		
Connection Type		STAR		
Total Harmonic Content (No Load)		< %2		
Frequency	Hz	60		
Voltage Output 60 Hz	VAC	277 / 480		
Rated Power	kVA	X		
Rated Power (Standby) 480_60 Hz	kVA	20,6		
Efficiency	%	X		
Efficiency	%	81,7		

Standard Equipment

Engine

In our company generator sets, leading engine brands that have state of the art technology and have compliance with ISO 8528, ISO 3046, BS 5514, DIN 6271 standards, are being used. These engines with low fuel consumption, provide accurate speed setting and order, mount to the fuel pump, and also have mechanic or electronic type governors.

Alternator

In products our company produced, leading alternator brands of the world that have state of the art technology, high quality, productivity and durability, are being used. All alternators, which pass necessary test process and found appropriate according to EC 60034-1; CEI EN 60034-1; BS 4999-5000; VDE 0530, NF 51-100,111; OVE M-10, NEMA MG 1.22 standards, have bearing system that does not need

maintenance, with electronic type voltage regulator providing voltage setting.

Control Panel

Standard control panel, which is used in our company generator sets, ensures comfortable and safe usage. All measured and statistical parameters, operating modes, notice and alarms and condition of generator, are monitored easily from the control panel. On the front of the panel's metal body has electronic control module and the emergency stop button and the panel's metal body is made of steel sheet and is painted with electrostatic powder paint.

Our company offers panel design and solutions that comply with special requirements of customers as well as quality standard panels.

Chassis and Fuel Tank

Chassis is manufactured from steel that has features and durability for carrying burden of generator set. Thanks to its rigid structural design and anti-vibration mounts, it reduces vibration level to minimum. All chassis contain lifting lugs. Apart from chastises that are produce by our company, special solutions that design in accordance with customer desires, make transportation and positioning easier.

In less than 1600 kVA power generator sets, fuel tank is produced integrated to the chassis. In more than 1600 kVA power generator sets, rectangular type fuel tank is provided with generator set separately. In all types of fuel tank have its level and indicator.

Cooling System

System, that consists of quality industrial - type radiator, expansion tank and cooler fan, keeps the temperature of generator set's equipment constant at a proper level.



Canopy Features

Our company Standard Canopies' default features are as follows;

- Compatible with 2000/14/EC directives, certified noise emission level,
- 2 or 4 points transport possibility according to cabin size,
- Hidden exhaust inside the canopy,
- Emergency stop button located on the canopy,
- Improved air suction channel to ensure homogenous cooling in the canopy,

- Radiator air outlet and exhaust with designed towards above,
- Lid on cab that provides to be filled up water and antifreeze easily to the radiator,
- Amplified paint system against corrosion and rust,
- Improved performance in terms of sound insulation,
- Demounted parts that make transportation and maintenance easier,

As well as the standard range of canopies, our company can also design tailor-made canopies with specific sound level or size upon customer requests.

Optional Equipment

Some Optional Equipment that our company provides with

Generator Sets;

- Medium voltage alternator,
- Remote radiator applications,
- Automatic fuel filling system,
- Fuel tank, oil pan, dashboard, alternator, coil heaters,
- Alternator with double AVR and PMG,
- Synchronization systems,
- The generator output breaker.
- Grid-generator transfer switches,
- Accordance with the specific volume of demandinsulated cabins.
- Seismic

solutions, Trailer,

Remote monitoring.

Control Panel Features-TJ 509-T

- The TJ-509T is a next generation genset control unit combining multi-functionality and wide communication possibilities together with a reliable and low cost design.
- The unit complies and mostly exceeds world's tightest safety, EMC, vibration and environmental standards for the industrial category.
- Software features are complete with easy firmware upgrade process through USB port. The Windows based PC software allows monitoring and programming through USB, RS-485, Ethernet and GPRS.
- The PC and server based Rainbow Scada software allows monitoring and control of an unlimited number of gensets from a single central location.

Functions

- AMF unit with uninterrupted transfer
- ATS unit with uninterrupted transfer
- Remote start controller
- Manual start controller
- Engine controller
- Remote display & control unit
- Waveform display of V & I
- Harmonic analysis of V & I
- CTs at genset or load side

Communications

- SM-GPRS
- Technical information and values are according to ISO8528, ISO3046,NEMA MG-1.22, IEC 600341, BS 4999-5000, VDE 0530 standards.
- Producing with ISO9001, ISO14001, OHSAS18001, TSE, CE standards.
- All information given in this leaflet is intended for general purposes only.
- Due to a policy continuous improvement our company reserves the right to amend details and specifications without notice and all information given is subject to our company's current condition of sales.

TBA: To Be Asked TBD: To Be Determined NA: Not Available N/A: Not Applicable TTDTJ16PE6S20180920EN

- Web monitoring
- Web programming
- GSM-SMS
- E-mail
- USB Device
- RS-232
- J1939-CANBUS

Topologies



- 2 phase 3 wires, L1-L2
- 2 phase 3 wires, L1-
- L3 3 phase 3 wires,

3 CTs

- 3 phase 3 wires, 2 CTs (L1-L2)
- 3 phase 3 wires, 2 CTs (L1-L3)
- 3 phase 4 wires, star
- 3 phase 4 wires, delta
- 1 phase 2 wires